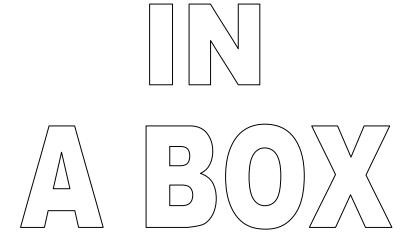
Name: \_\_\_\_\_






C.E.P Beato Juan Grande. Social Science. First grade. Unit 7: My World in a Box.

1. Numbered head together. Look at the picture. What do you see?




l see			


#### 2. Listen and point. Then, repeat.



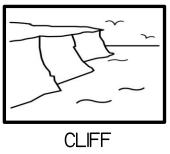
RIVER




LAKE



BEACH





MEADOW



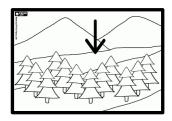
MOUNTAIN



FOREST



ISLAND




VALLEY

# 3. Look and answer.



Where is the lighthouse?

The lighthouse in on the \_\_\_\_\_




Where is the greenhouse?

The greenhouse is in the \_\_\_\_\_\_



# 4. Group work. Memory game.



MOUNTAIN	LAKE	CLIFF
FOREST	MEADOW	BEACH
RIVER	VALLEY	ISLAND

5. Time to watch a video! https://www.youtube.com/watch?v=phjJsYsy5cA



Circle the words that you hear in the video.



RIVER SUNNY FOREST CLOUDY FIELD

SNOW ISLAND LAKE FOGGY VALLEY


LIGHTHOUSE GREENHOUSE SEA

• Let's watch the video again to complete the following sentences. Use the wordbanh if you need it.

blue forest mountains sea


## ANIMALS.

These animals live in a \_\_\_\_\_.




### SEA.

The sea is very deep and \_\_\_\_\_.




## ISLAND

An island is surrounded by the \_\_\_\_\_\_.



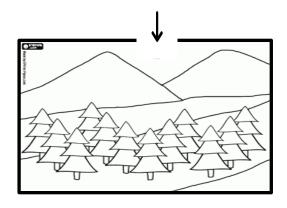
#### **RIVER**

A river floats into the \_\_\_\_\_



### VALLEY

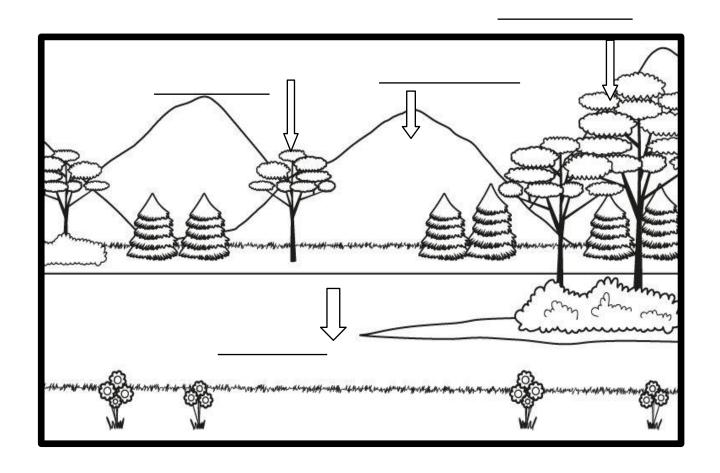
A valley is a lowland between two \_\_\_\_\_.



# 6. Label the picture.

You can use words from the wordbanh.

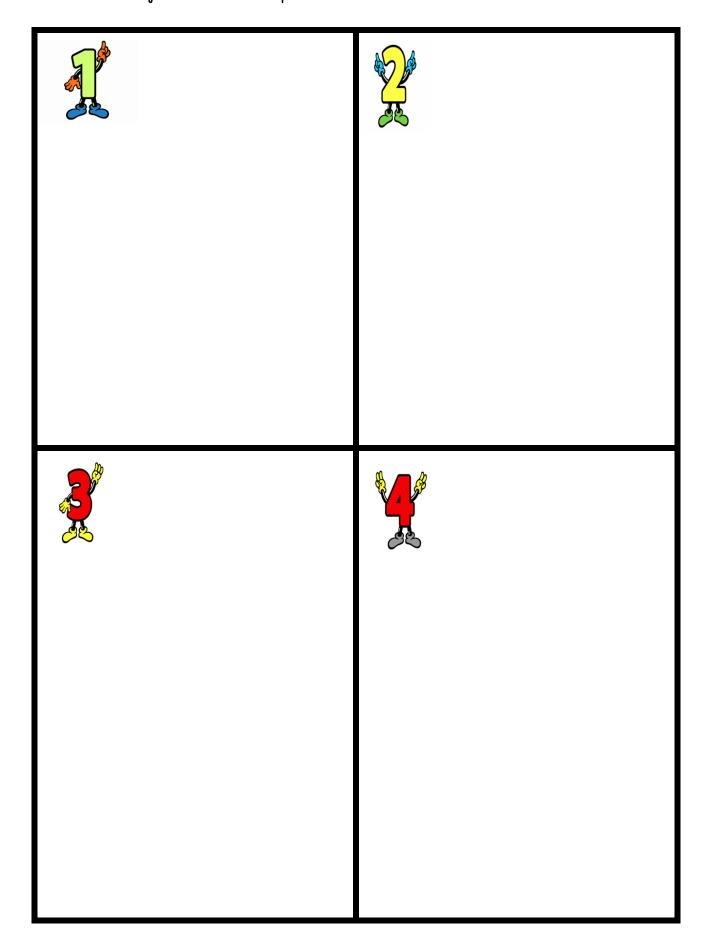
mountain sea river lahe valley island forest



Now color the landscape following your teacher's instructions.



# 7. Rotatory sheet technique. Listen and draw.

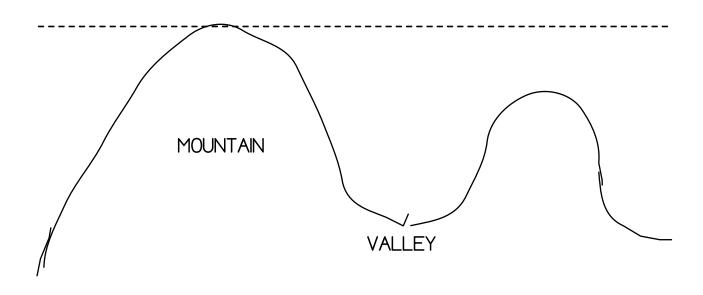


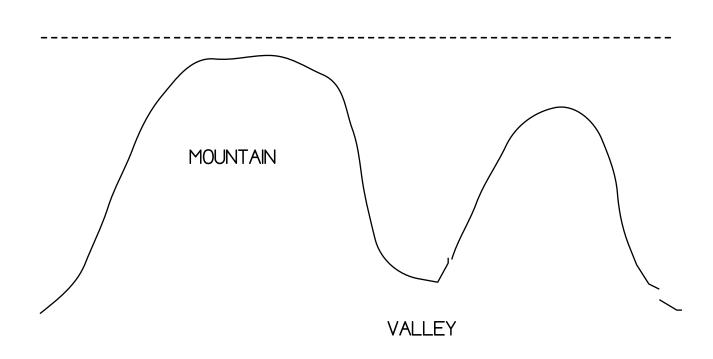
.

8. Final tash. Landforms Flipbooh. OCEAN OCEAN OCEAN OCEAN OCEAN OCEAN

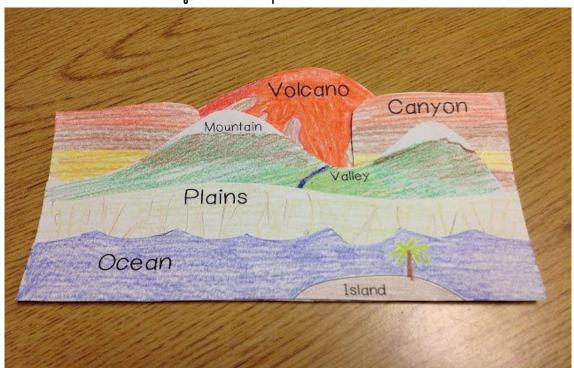
PLAIN	
PLAIN	
PLAIN	







## 8. Final Tash. Landforms Flipbooh.



# 9. Self evaluation.



How was your work in this unit? Circle:

I am very happy with my work.

I am happy with my work.

I am not very happy with my work.